



Affinity

Dedicated HVAC/R Drive for Building Automation and Refrigeration

1.1kW to 132kW (1.5hp to 200hp) 200V / 400V / 575V / 690V IP20 (NEMA 1) and IP54 (NEMA 12)





Affinity - A dedicated HVAC/R drive

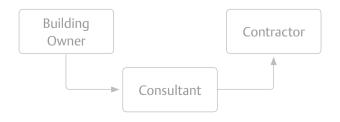
Affinity is Control Techniques' dedicated HVAC/R drive, designed specifically to meet the needs of consultants, contractors and owners of commercial buildings. A comprehensive product line incorporates special drive functionality and accessories to simply and efficiently solve your HVAC/R applications.

Drive for a sustainable future

Affinity addresses the challenges for both today and the coming years. It is created with more than 30 years of drives experience and based on new research that considered the current and future issues and trends in the HVAC/R industry. Affinity incorporates the features you need to be at the forefront of building technology in relation to sustainability, reliability, communications and performance.

Deliver on time and within budget every time

Our global support network provides you with assistance through each project phase. We understand the processes and challenges you face in specifying, purchasing and delivering HVAC/R projects, and will provide you with the information, support and services that ensure you can deliver fully optimised solutions on time and within budget.



It is good to know that wherever the project is, we will be supported by knowledgeable people who understand our needs and our technology



Helping you to save energy, day after day

Affinity allows you to minimise wasted energy throughout your buildings by optimising the pump or fan speed to match the environmental conditions within the building. This helps to reduce your energy costs and your carbon footprint. Software tools help to analyse the potential energy savings and can provide the justification to make the capital investment with a known payback period.

We need to reduce costs and our carbon footprint





















Industrial Automation Original Automation Original Automation

Affinity features


Size 1 IP20 (NEMA 1) drive

Size 1 IP54 (NEMA 12) drive





Size 1 IP54 (NEMA 12) drive with cover removed







Affinity includes all of the features you would expect from a dedicated HVAC/R drive, plus more:

- Fire Mode for building occupant safety
- Two independent PID controllers can, for example, control dampers or valve actuators to eliminate external equipment
- Free software tools for
 - Energy saving calculations
 - Carbon dioxide saving calculations
 - Harmonic analysis
 - Commissioning and monitoring
- Onboard controller with real-time clock, ideal for reducing costs and improving performance in standalone applications and OEM solutions
- Sleep / wake mode automatically switches off a fan or pump when demand drops below a threshold for a certain time
- Motor pre-heat to prevent condensation
- Low load detection to sense mechanical problems such as a broken drive belt
- All Affinity models have integrated reactors to control supply harmonics. This saves space and cabling costs
- High switching frequency up to 16kHz for quiet motor operation
- Smartcard data storage
 - Specific macros for simplifying set up of common HVAC/R applications
 - Easy back up and copying of drive configuration
- Integrated network connectivity
 - BACnet
 - Metasys N2
 - Modbus RTU
- Optional connectivity, through click-in option modules

LonWorks

- LonWorks
- Ethernet
- Additional I/O
- Pluggable terminals for simple installation and maintenance

Intelligent Thermal Management

Affinity uses an Intelligent Thermal Management system (ITM) to monitor the temperature of its internal components. In high ambient temperatures the drive automatically adjusts the output to maintain system operation whilst ensuring drive reliability.

I want to know that when the system is required to operate beyond the design limits, the drive will continue to perform





Specify, fit and forget

Affinity is available in 6 frame sizes with both IP20 (NEMA 1) and IP54 (NEMA 12) models. It operates with standard global power supplies from 200V through to 690V. The base technology for Affinity is already proven in commercial and industrial applications around the world.



At the end of one project, I need to be able to move on to the next. I cannot afford to spend time supporting projects that we have already been paid for

We will help you to specify the drives, put forward the commercial arguments and ensure the drive system complies with regulations for energy efficiency, harmonics and EMC.

- The standard documentation and our online resources provide the information you need to specify Affinity drives in most HVAC/R applications
- CT Energy
 Savings Estimator
 Energy optimising
 software helps you
 to calculate the
 commercial arguments
 for pay-back periods
 and make carbon
 dioxide savings



CT Harmonic
 Calculator
 Supply harmonics
 calculator will help
 you to economically
 meet the required
 standards for
 your installation



- For any questions, our drive experts are on hand to provide you with their experience and knowledge
- Getting access to key people and information on time can be critical to the success of a project





Integration with your Building Management System


Affinity has all the communications capability you need. Protocols integrated as standard include, BACnet, Metasys N2, and Modbus RTU. Click-in option modules allow specialised communication such as LonWorks and Ethernet to be used.

If the drives cannot integrate with our Building
Management System, then we really have no
use for them

Flexibility without a Building Management System

For system redundancy or for smaller applications without a Building Management System, Affinity offers the possibility of using the onboard Logic and PID controllers, real time clock and flexible I/O. The system is easy to configure, is able to cope with any Building Automation problem and requires no additional space or external components.

It would be great to have some level of redundancy so that if the Building Management System failed the key equipment continued to operate autonomously





Smartcard, or the supplied commissioning software that guides the user through the configuration process.

At the end of a big project the pressure is on and our window for installation and commissioning often gets squeezed. We need to be able to get in there, get it working and get out

Simple and intuitive

The Affinity keypad is a simple, intuitive plain language interface for configuring and maintaining the drive. There are no confusing switches or soft keys, only the functions needed to get the job done simply and quickly, with a help button in case more information is required.

I just want a simple interface that helps me to get the drive running, and allows me to monitor its performance



maintenance and commissioning, every drive is supplied with a Smartcard; this is a credit card sized data storage device that can quickly download

pre-programmed application macros (parameter sets) to the drive or backup and copy settings from one drive to another. Simply insert the Smartcard into the drive and using the keypad, select the appropriate macro for your application. A Macro Guide is included with the drive.

Flexibility to change specification

Affinity HVAC/R macros and option modules allow you to adapt key drive functionality at any time to meet changing project needs. Option modules for connectivity and I/O are simply clicked into position under the drive cover, requiring no additional space.

Occasionally we need to change the way something works during or after the installation, it would be so much better if this could be done without having to remove the equipment

Easy performance tuning

Autotune features help you to get the best performance by measuring the motor and machine attributes and automatically optimising control parameters to maximise energy efficiency.

There are some applications you see over and over again, the features to solve these need to be standard in a dedicated HVAC/R drive





Compact size

Affinity has been designed using advanced thermal modelling techniques to ensure that performance is achieved with the most compact dimensions. Larger drives are built on a rigid SMC chassis, which further reduces the dimensions and weight making them exceptionally easy to handle and install.

Size is important. Space taken up by control equipment is space that cannot be utilised or rented

Training

Our training centres located around the world are focused on providing training and resources to ensure you and your team can deal with every drive application.

We need to be able to get the drives running quickly, every time. Training is critical



Once installed, Affinity drives require minimal maintenance. You can expect the drive to give years of reliable service, ensuring the comfort and well being of the building occupants. However, should anything go wrong, our engineers are on hand to provide advice, support and services.

Once the contractor has left, we need to be able to live with the equipment

Remote connectivity

A click-in Ethernet communications option module allows the drive to be accessed from anywhere around the building or even around the world. This can be useful if you outsource your building maintenance or the drives are located in an inaccessible part of the building.

It is great that we can allow an outside expert to access the drive remotely when we have a problem





Much less noise

Affinity uses a unique control strategy called Rotor Flux Control (RFC) to generate the power output waveforms. Unlike some other methods of control, this allows the quality of the output waveform to be selected by adjusting the switching frequency. There is a direct correlation between output quality and audible noise, where higher frequencies produce less audible noise and heating within the motor. This allows more flexibility for positioning HVAC/R equipment close to noise sensitive areas.

The HVAC/R system should be unobtrusive to everyone that occupies the building





Support when I need it

We are committed to serving you. This is achieved through a global team of automation experts within our Drive Centres and distributors, who understand your operational needs. We have a passion for delivering solutions and service for drives and drive systems.

Working with Control Techniques gives us piece of mind, knowing that we can always speak with a drive expert, any time of day



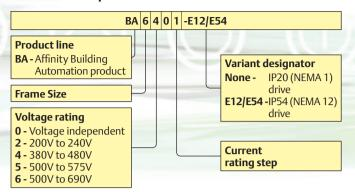
Environmental safety and electrical conformance

- IP54 (NEMA 12) and UL Type 12 module, or
- IP20 (NEMA 1) module and, with optional conduit box fitted, UL Type 1 module
 - IP20 (NEMA 1) module meets IP54 when through panel mounted
- Humidity 95% maximum (non condensing) at 40°C
- Altitude: 0 to 3000m, derate 1% per 100m between 1000m and 3000m
- Vibration: Tested in accordance with IEC 60068-2-64
- Mechanical Shock Tested in accordance with IEC 60068-2-29
- Storage temperature -40°C to 50°C
- Electromagnetic Immunity complies with EN 61800-3 and EN 61000-6-2
- With on board EMC filter, complies with EN 61800-3 (2nd environment)
- EN 61000-6-3 and EN 61000-6-4 with optional footprint EMC filter
- IEC 61000-3-4 Supply conditions
- IEC 60146-1-1 Supply conditions
- IEC 61800-5-1 (Power Drive Systems)
- IEC 61131-2 I/O
- EN 60529 Ingress protection
- EN 50178 / IEC 62103 Electrical safety
- UL508C, UL840
- EN 61000-6-2, EN 61000-6-4 EMC



Affinity model codes and ratings for IP20 (NEMA 1) and IP54 (NEMA 12) drives

Model code explanation



200-240VAC +/- 10% (kW@220V) (hp@230V)

| | | Fan an | d Pump Duty | Compressor Duty | | |
|-------|------------|--------|----------------------------------|------------------------|----------------------------------|--|
| Frame | Frame Size | | Typical Motor Output Power | Max Cont Current | Typical Motor Output Power | |
| | BA1201 | 5.2A | 1.1kW / 1.5hp | 4.3A | 0.75kW / 1hp | |
| 1 | BA1202 | 6.8A | 1.5kW / 2hp | 5.8A | 1.1kW / 1.5hp | |
| ' | BA1203 | 9.6A | 2.2kW / 3hp | 7.5A | 1.5kW / 2hp | |
| | BA1204 | 11A | 3kW / 3hp | 10.6A | 2.2kW / 3hp | |
| | BA2201 | 15.5A | 4kW / 5hp | 12.6A | 3kW / 3hp | |
| 2 | BA2202 | 22A | 5.5kW / 7.5hp | 17A | 4kW / 5hp | |
| | BA2203 | 28A | 7.5kW / 10hp | 25A | 5.5kW / 7.5hp | |
| 3 | BA3201 | 42A | 11kW / 15hp | 31A | 7.5kW / 10hp | |
| 3 | BA3202 | 54A | 15kW / 20hp | 42A | 11kW / 15hp | |
| | BA4201 | 68A | 18.5kW / 25hp | 56A | 15kW / 20hp | |
| 4 | BA4202 | 80A | 22kW / 30hp | 68A | 18.5kW / 25hp | |
| | BA4203 | 104A | 30kW / 40hp | 80A | 22kW / 30hp | |
| 5 | BA5201 | 130A | 37kW / 50hp | 105A | 30kW / 40hp | |
| Э | BA5202 | 154A | 45kW / 60hp | 130A | 37kW / 50hp | |

380-480VAC +/- 10% (kW@400V) (hp@460V)

| | | Fan an | d Pump Duty | Compressor Duty | | |
|-------|--------|------------------------|--------------------|-----------------|-------------------------------|--|
| Frame | Size | Max Cont Current | Cont Typical Motor | | Typical Motor Output Power | |
| | BA1401 | 2.8A | 1.1kW / 1.5hp | 2.1A | 0.75kW / 1hp | |
| | BA1402 | 3.8A | 1.5kW / 2hp | 3A | 1.1kW / 1.5hp | |
| 1 | BA1403 | 5A | 2.2kW / 3hp | 4.2A | 1.5kW / 3hp | |
| ' | BA1404 | 6.9A | 3kW / 5hp | 5.8A | 2.2kW / 3hp | |
| | BA1405 | 8.8A | 4kW / 5hp | 7.6A | 3kW / 5hp | |
| | BA1406 | 11A | 5.5kW / 7.5hp | 9.5A | 4kW / 5hp | |
| | BA2401 | 15.3A | 7.5kW / 10hp | 13A | 5.5kW / 7.5hp | |
| 2 | BA2402 | 21A | 11kW / 15hp | 16.5A | 7.5kW / 10hp | |
| | BA2403 | 29A | 15kW / 20hp | 25A | 11kW / 20hp | |
| | BA3401 | 35A | 18.5kW / 25hp | 32A | 15kW / 25hp | |
| 3 | BA3402 | 43A | 22kW / 30hp | 40A | 18.5kW / 30hp | |
| | BA3403 | 56A | 30kW / 40hp | 46A | 22kW / 40hp | |
| | BA4401 | 68A | 37kW / 50hp | 60A | 30kW / 50hp | |
| 4 | BA4402 | 83A | 45kW / 60hp | 74A | 37kW / 60hp | |
| | BA4403 | 104A | 55kW / 75hp | 96A | 45kW / 75hp | |
| 5 | BA5401 | 138A | 75kW / 100hp | 124A | 55kW / 100hp | |
| Э | BA5402 | 168A | 90kW / 125hp | 156A | 75kW / 125hp | |
| c | BA6401 | 205A | 110kW / 150hp | 180A | 90kW / 150hp | |
| 6 | BA6402 | 236A | 132kW / 200hp | 210A | 110kW / 150hp | |

500-575VAC +/- 10% (kW@575V) (hp@575V)

| | | Fan an | d Pump Duty | Compressor Duty | | |
|------------|---------|------------------------|-------------------------------|------------------------|-------------------------------|--|
| Frame Size | | Max Cont Current | Typical Motor Output Power | Max Cont Current | Typical Motor Output Power | |
| | BA3501 | 5.4A | 3kW / 3hp | 4.1A | 2.2kW / 2hp | |
| | BA3502 | 6.1A | 4kW / 5hp | 5.4A | 3kW / 3hp | |
| | BA3503 | 8.4A | 5.5kW / 7.5hp | 6.1A | 4kW / 5hp | |
| 3 | BA3504 | 11A | 7.5kW / 10hp | 9.5A | 5.5kW / 7.5hp | |
| | BA3505 | 16A | 11kW / 15hp | 12A | 7.5kW / 10hp | |
| | BA3506 | 22A | 15kW / 20hp | 18A | 11kW / 15hp | |
| | BA3507 | 27A | 18.5kW / 25hp | 22A | 15kW / 20hp | |
| | BA4603* | 36A | 22kW / 30hp | 27A | 18.5kW / 25hp | |
| 4 | BA4604* | 43A | 30kW / 40hp | 36A | 22kW / 30hp | |
| 4 | BA4605* | 52A | 37kW / 50hp | 43A | 30kW / 40hp | |
| | BA4606* | 62A | 45kW / 60hp | 52A | 37kW / 50hp | |
| 5 | BA5601* | 84A | 55kW / 75hp | 63A | 45kW / 60hp | |
| Э | BA5602* | 99A | 75kW / 100hp | 85A | 55kW / 75hp | |
| 6 | BA6601* | 125A | 90kW / 125hp | 100A | 75kW / 100hp | |
| б | BA6602* | 144A | 110kW / 150hp | 125A | 90kW / 125hp | |

*The same model can be used on a 575V or a 690V supply, and has two different output ratings. For example: BA4603 is suitable for a 22kW output motor on a 575V supply and a 30kW output motor on a 690V supply. Can be used on IT supplies - all voltages, Grounded delta supplies - all voltages except 690V.

500-690VAC +/- 10% (kW@690V) (hp@690V)

| | | Fan an | d Pump Duty | Compressor Duty | | |
|-------|--------|------------------------|------------------|-----------------|-------------------------------|--|
| Frame | Size | Max Cont Current | nt Typical Motor | | Typical Motor Output Power | |
| | BA4601 | 22A | 18.5kW / 25hp | 19A | 15kW / 20hp | |
| | BA4602 | 27A | 22kW / 30hp | 22A | 18.5kW / 25hp | |
| 4 | BA4603 | 36A | 30kW / 40hp | 27A | 22kW / 30hp | |
| 4 | BA4604 | 43A | 37kW / 50hp | 36A | 30kW / 40hp | |
| | BA4605 | 52A | 45kW / 60hp | 43A | 37kW / 50hp | |
| | BA4606 | 62A | 55kW / 75hp | 52A | 45kW / 60hp | |
| 5 | BA5601 | 84A | 75kW / 100hp | 63A | 55kW / 75hp | |
| Э | BA5602 | 99A | 90kW / 125hp | 85A | 75kW / 100hp | |
| 6 | BA6601 | 125A | 110kW / 150hp | 100A | 90kW / 125hp | |
| Ö | BA6602 | 144A | 132kW / 175hp | 125A | 110kW / 150hp | |

Notes:

For size 1 to 6 IP20 (NEMA 1) drives and size 1 to 3 IP54 (NEMA 12) drives, the continuous current ratings given are for maximum 40° C (104° F) [/ 50° C(122° F) with derating],1000m altitude and 3.0kHz switching. For size 4 to 6 IP54 (NEMA 12) drives, the continuous current ratings given are for maximum 35° C (95° F) [/ 40° C (104° F) with derating], 1000m altitude and 3.0kHz switching.

Select model on actual motor full load current.

All drives include keypad and internal EMC filters.



Options, weights and dimensions

Options

Input/Output click-in option modules

SM-I/O 32 SM-I/O Plus SM-I/O Lite SM-I/O 120V SM-I/O PELV

SM-I/O 24V Protected

Communications click-in option modules

SM-Profibus DP SM-DeviceNet SM-Ethernet





















Additional EMC filters to EN61000-6-4

Affinity's built-in EMC filter complies with EN 61800-3. External EMC filters are available for compliance with EN 61000-6-4.

| IP20 (NEMA 1) Drive | Filter order code | IP20 (NEMA 1) Drive | Filter order code |
|------------------------|----------------------|------------------------|----------------------|
| BA1201 to BA1202 | 4200-6118 | BA3401 to BA3403 | 4200-6305 |
| BA1203 to BA1204 | 4200-6119 | BA4401 to BA4403 | 4200-6406 |
| BA2201 to BA2203 | 4200-6210 | BA5401 to BA5402 | 4200-6503 |
| BA3201 to BA3202 | 4200-6307 | BA6401 to BA6402 | 4200-6603 |
| BA4201 to BA4203 | 4200-6406 | BA3501 to BA3507 | 4200-6309 |
| BA1401 to BA1404 | 4200-6118 | BA4601 to BA4606 | 4200-6408 |
| BA1405 to BA1406 | 4200-6119 | BA5601 to BA5602 | 4200-6504 |
| BA2401 to BA2403 | 4200-6210 | BA6601 to BA6602 | 4200-6604 |

| IP54 (NEMA 12) Drive | Filter order code | IP54 (NEMA 12) Drive | Filter order code |
|-----------------------------------|----------------------|-----------------------------------|----------------------|
| BA1201-E12/54 to BA1202-E12/54 | 4200-6125 | BA1405-E12/54 to BA1406-E12/54 | 4200-6124 |
| BA1203-E12/54 to BA1204-E12/54 | 4200-6124 | BA2401-E12/54 to BA2403-E12/54 | 4200-6218 |
| BA2201-E12/54 to BA2203-E12/54 | 4200-6218 | BA3401-E12/54 to BA3403-E12/54 | 4200-6318 |
| BA3201-E12/54 to BA3202-E12/54 | 4200-6319 | BA3501-E12/54 to BA3507-E12/54 | 4200-6320 |
| BA1401-E12/54 to BA1404-E12/54 | 4200-6125 | | |

Weights and dimensions



| | Weight | | | | | | |
|------------|---------------------------------------|-----------|-------------|-----------------------|------|--|--|
| Frame Size | Model | IP20 (NEW | IA 1) drive | IP 54 (NEMA 12) drive | | | |
| | Wodel | kg | lb | kg | lb | | |
| 1 | BA1201 to BA1204, BA1401 to BA1404 | 5 | 11 | 9 | 20 | | |
| | BA1405 and BA1406 | 5.8 | 12.8 | | | | |
| 2 | All | 7 | 15.4 | 12 | 26.5 | | |
| 3 | All | 15 | 33.1 | 25 | 55 | | |
| 4 | All | 30 | 66.1 | 40 | 88 | | |
| 5 | All | 55 | 121.3 | 70 | 154 | | |
| 6 | All | 75 | 165.3 | 90 | 198 | | |

| | Dimension | | | | | | |
|------------|------------------|---------------------|-----------------|------------------|----------------------|-----------------|--|
| Frame Size | | IP20 (NEMA 1) drive | | | IP54 (NEMA 12) drive | | |
| | Н | W | D | Н | W | D | |
| 1 | 386mm (15.20in) | 100mm (3.94in) | 210 (0.62:) | 560mm (22.05in) | 184mm (7.24in) | 264mm (10.39in) | |
| 2 | 200mm (1E 22in) | 155mm (6.10in) | 219mm (8.62in) | 552mm (21.73in) | 236mm (9.29in) | 262mm (10.32in) | |
| 3 | 389mm (15.32in) | 250mm (9.84in) | 260mm (10.24in) | 544mm (21.42in) | 331mm (13.03in) | 302mm (11.89in) | |
| 4 | 547mm (21.54in) | | | 703mm (27.68in) | 386mm (15.20in) | 346mm (13.62in) | |
| 5 | 858mm (33.78in) | 310mm (12.21in) | 298mm (11.73in) | 1211mm (47.68in) | 416mm (16.38in) | 347mm (13.66in) | |
| 6 | 1169mm (46.02in) | | | 1522mm (59.92in) | 416mm (16.38in) | 348mm (13.70in) | |

CONTROL TECHNIQUES www.controltechniques.com

Control Techniques Drive & Application Centres

AUSTRALIA

Melbourne Application Centre T: +613 973 81777 controltechniques au@emerson.com

Sydney Drive Centre T: +61 2 9838 7222 controltechniques.au@emerson.com

AUSTRIA

Linz Drive Centre T: +43 7229 789480 controltechniques.at@emerson.com

BELGIUM

Brussels Drive Centre T· +32 1574 0700 controltechniques.be@emerson.com

São Paulo Application Centre T: +55 11 3618 6688 controltechniques.br@emerson.com

CANADA

Toronto Drive Centre T: +1 905 948 3402 controltechniques.ca@emerson.com

Calgary Drive Centre T: +1 403 253 8738 controltechniques.ca@emerson.com

CHINA

Shanghai Drive Centre T: +86 21 5426 0668 controltechniques.cn@emerson.com

Beijing Application Centre T: +86 10 856 31122 ext 820 controltechniques.cn@emerson.com

CZECH REPUBLIC

Brno Drive Centre T: +420 511 180111 controltechniques.cz@emerson.com DENMARK

Copenhagen Drive Centre T: +45 4369 6100 controltechniques.dk@emerson.com

FRANCE

Angoulême Drive Centre T: +33 5 4564 5454 controltechniques.fr@emerson.com

GFRMANY

Bonn Drive Centre T: +49 2242 8770 controltechniques.de@emerson.com

Chemnitz Drive Centre T: +49 3722 52030 controltechniques.de@emerson.com

Darmstadt Drive Centre T· +49 6251 17700 controltechniques.de@emerson.com

GREECE*

Athens Application Centre T: +0030 210 57 86086/088 controltechniques.gr@emerson.com

Rotterdam Drive Centre T· +31 184 420555 controltechniques.nl@emerson.com

INDIA

Chennai Drive Centre

T· +91 44 2496 1123

2496 1130/2496 1083 controltechniques.in@emerson.com Pune Application Centre T: +91 20 2612 7956/2612 8415

controltechniques.in@emerson.com

New Delhi Application Centre T: +91 112 2581 3166 controltechniques.in@emerson.com

IRELAND

Newbridge Drive Centre T: +353 45 448200 controltechniques.ie@emerson.com

ITALY

Milan Drive Centre T: +39 02575 751 controltechniques.it@emerson.com

Reggio Emilia Application Centre T: +39 02575 751 controltechniques.it@emerson.com

Vicenza Drive Centre T: +39 0444 933400 controltechniques.it@emerson.com

SOUTH KOREA

Seoul Application Centre T: +82 2 3483 1605 controltechniques.kr@emerson.com

Kuala Lumpur Drive Centre T: +603 5634 9776 controltechniques.my@emerson.com

POLAND

Warsaw Application Centre T +48 22 45 89 200 controltechniques.pl@emerson.com

REPUBLIC OF SOUTH AFRICA

Johannesburg Drive Centre T: +27 11 462 1740 controltechniques.za@emerson.com

Cape Town Application Centre T: +27 21 556 0245 controltechniques.za@emerson.com

Moscow Application Centre T· +7 495 981 9811 controltechniques.ru@emerson.com

SINGAPORE

Singapore Drive Centre T: +65 6891 7600 controltechniques.sg@emerson.com

SLOVAKIA

EMERSON A.S T: +421 32 7700 369 controltechniques.sk@emerson.com

Barcelona Drive Centre T: +34 93 680 1661 controltechniques.es@emerson.com

Bilbao Application Centre T· +34 94 620 3646 controltechniques.es@emerson.com

Valencia Drive Centre T· +34 96 154 2900 controltechniques.es@emerson.com

SWEDEN

Stockholm Application Centre T: +468 554 241 00 controltechniques.se@emerson.com

SWITZERLAND

Lausanne Application Centre T: +41 21 637 7070 controltechniques.ch@emerson.com

Zurich Drive Centre T: +41 56 201 4242 controltechniques.ch@emerson.com

TAIWAN

Taipei Application Centre T: +886 2 8161 7695 controltechniques.tw@emerson.com

THAILAND

Bangkok Drive Centre T: +66 2962 2092 99 controltechniques.th@emerson.com

TURKEY

Istanbul Drive Centre T: +90 216 4182420 controltechniques.tr@emerson.com

Emerson FZE T: +971 4 8118100 ct.dubai@emerson.com

UNITED KINGDOM

Telford Drive Centre T: +44 1952 213700 controltechniques.uk@emerson.com

IISA

Charlotte Application Centre T· +1 704 424 9811 controltechniques.us@emerson.com

Cleveland Drive Centre T; +1 216 901 2400 controltechniques.us@emerson.com

Latin America Sales Office T· +1 305 818 8897 controltechniques.us@emerson.com

Los Angeles Application Centre T: +1 562 943 0300 controltechniques.us@emerson.com

Minneapolis US Headquarters T: +1 952 995 8000 controltechniques.us@emerson.com

Portland Drive Centre T: +1 503 266 2094 controltechniques.us@emerson.com

Providence Application Centre T: +1 401 392 4256 controltechniques.us@emerson.com

Salt Lake City Application Centre T: +1 801 566 5521 controltechniques.us@emerson.com

ROMANIA

C.I.T. Automatizari

SAUDI ARABIA

T: +9661 477 9111

aec-salesmarketing@

abunayyangroup.com

SERBIA & MONTENEGRO

office@masterinzenjering.rs

Master Inzenjering d.o.o T: +381 24 551 605

T: +386 1 750 8510

T: +5982 2093815

ps-log@ps-log.si

+40212550543

office@citautomatizari.ro

A. Abunayyan Electric Corp.

Control Techniques Distributors

ARGENTINA

Euro Techniques SA T: +54 11 4331 7820 eurotech@eurotechsa.com.ar

BAHRAIN

Emerson FZE T: +971 4 8118100 ct.bahrain@emerson.com

BULGARIA

BLS - Automation Ltd T: +359 32 630 707 info@blsautomation.com

Ingeniería Y Desarrollo Tecnológico S.A T: +56 2 719 2200 rdunner@idt.cl

COLOMBIA

Sistronic LTDA T: +57 2 555 60 00 luis.alvarez@sistronic.com.co

Redes Electricas S.A. T: +57 1 364 7000 alvaro.rodriguez@ redeselectricas.com

CROATIA

zigg-pro@zg.htnet.hr

CYPRUS

Services Ltd T: +3572 5 332181 acme@cytanet.com.cy

EGYPT

Samiram T: +202 29703868/ +202 29703869

T: +503 2278 1280

FCUADOR

T: +59 3 2326 4623 vacosta@veltek.com.ec

FINI AND

T: +358 207 6461 control@sks.fi GUATEMALA

Zigg-Pro d.o.o T: +385 1 3463 000

Acme Industrial Electronic

samiramz@samiram.com

EL SALVADOR

Servielectric Industrial S.A. aeorellana@gruposervieletric.com

Veltek Cia. Ltda.

SKS Control

MICE, S.A. T: +502 5510 2093 mice@itelgua.com

of development and reserve the right to change the specification of their products without notice.

HONDURAS

Temtronics Honduras T: +504 550 1801 temtronics@amnethn.com

HUNGARY Control-VH Kft T: +361 431 1160 info@controlvh.hu

ICELAND

Samey ehf T: +354 510 5200

INDONESIA Pt Apikon Indonesia T: +65 6468 8979 info.my@controltechniques.com

Pt Yua Esa Sempurna Sejahtera T: +65 6468 8979 info.my@controltechniques.com

ISRAEL

Dor Drives Systems Ltd T: +972 3900 7595 info@dor1.co.il

Kassam & Bros Co. Ltd

T: +254 2 556 418 kassambros@africaonline.co.ke

KUWAIT Emerson FZE T: +971 4 8118100 ct.kuwait@emerson.com

I ATVIA

T: +371 760 2026 ianis@emt.lv

IFRANON

Black Box Automation & Control T: +961 1 443773 info@blackboxcontrol.com

sales@elinta.lt

LITHUANIA Elinta UAB T: +370 37 351 987

MALTA Mekanika Limited T: +35621 442 039 mfrancica@gasan.com

MEXICO

MELCSA S.A. de C.V. T: +52 55 5561 1312 jcervera@melcsa.com

SERVITECK, S.A de C.V T: +52 55 5398 9591 serviteck@prodigy.net.mx

MOROCCO

Cietec T: +212 22 354948 cietec@cietec.ma

NEW ZEALAND

Advanced Motor Control. Ph. T: +64 (0) 274 363 067 info.au@controltechniques.com

PFRU Intech S.A. T: +51 1 224 9493 artur.mujamed@intech-sa.com

PHILIPPINES

Control Techniques Singapore Ltd T: +65 6468 8979 info.my@controltechniques.com

POI AND

APATOR CONTROL Sp. z o.o T: +48 56 654 49 00 info@acontrol.com.pl

T: +351 22 947 8090 drives.automation@harker.pt

OATAR

Harker Sumner S.A

PORTUGAL

PUERTO RICO Motion Industries Inc. : +1 787 251 1550 roberto.diaz@motion-ind.com

Emerson FZE T: +971 4 8118100 ct.gatar@emerson.com

VENEZUELA

SLOVENIA

PS Logatec

URUGUAY

SECOIN S.A.

Digimex Sistemas C.A. +58 243 551 1634 digimex@digimex.com.ve

jose.barron@secoin.com.uy

VIETNAM

N.Duc Thinh T· +84 8 9490633 infotech@nducthinh.com.vn

© Control Techniques 2012. The information contained in this brochure is for guidance only and does not form part of any contract. The accuracy cannot be guaranteed as Control Techniques have an ongoing process

